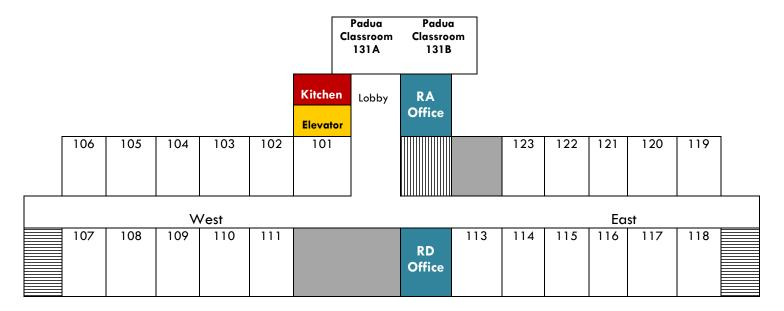
# **Padua Hall Floor Plans**

(ROOMS ARE NOT TO SCALE)

1<sup>st</sup> Floor: FEMALE

#### Front of Building Facing Sarazen



#### Rear of Building facing Parking Lot

2<sup>nd</sup> Floor: FEMALE

### Front of Building Facing Sarazen

					Ele	evator								
206	205	204	203	202	201	Comp. Lab			223	222	221	220	219	
		East												
207														

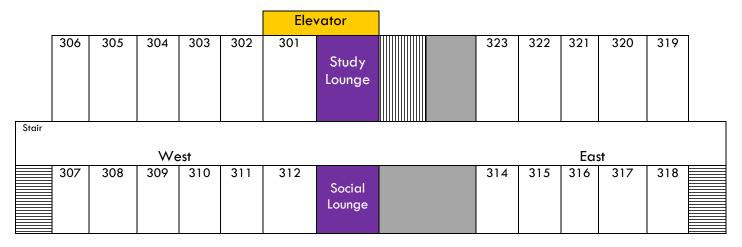
Rear of Building facing Parking Lot

## **Padua Hall Floor Plans**

(ROOMS ARE NOT TO SCALE)

3<sup>rd</sup> Floor: 301-312 FEMALE 314-323 MALE

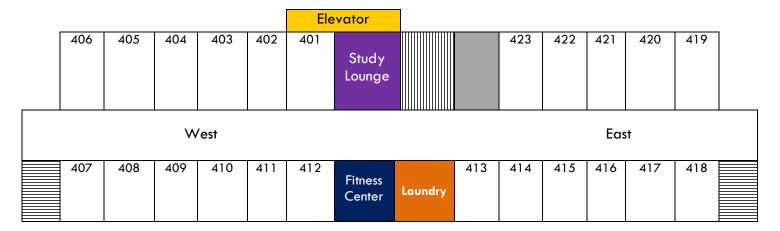
### Front of Building Facing Sarazen



### **Rear of Building facing Parking Lot**

4<sup>th</sup> Floor – MALE

### Front of Building Facing Sarazen



**Rear of Building facing Parking Lot**